

KBU801 THRU KBU810 KBU

8.0A GLASS PASSIVATED BRIDGE RECTIFIER

Reverse Voltage - 100 to 1000 V

Forward Current - 8.0A

FEATURES

- Surge overload rating-300 amperes peak
- ♦Polarity:As marked on body
- ♦Ideal for printed circuit board
- ♦Plastic material has U/L

The flammability classification 94V-0

Reliable low cost construction utilizing molded plastic technique

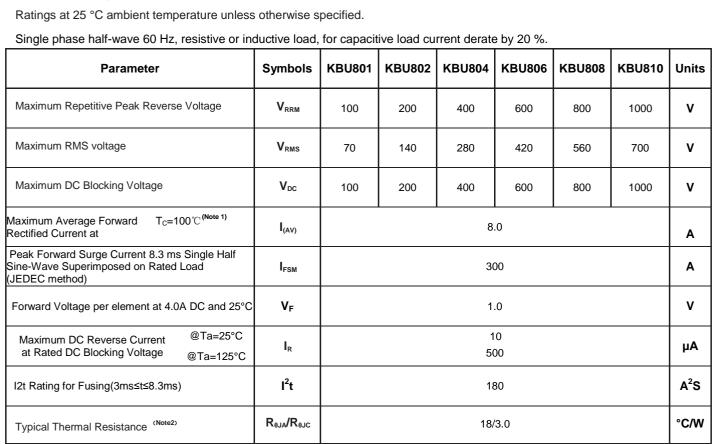
MECHANICAL DATA

♦Case: KBU

♦Terminals: Solderable per MIL-STD-202, Method 208

♦Approx. Weight: 8.0g /0.3oz


Maximum Ratings and Electrical characteristics



 T_j , T_{stg}

Rev: BDJ

Operating and Storage Temperature Range



1 / 4

-55 ~ +150

°C

⁽¹⁾ Measured at 1 MHz and applied reverse voltage of 4 V D.C

⁽²⁾ Unit case mounted on 4" x 6" x 0.25" Al plate heat sink.



Ratings And Characteristic Curves

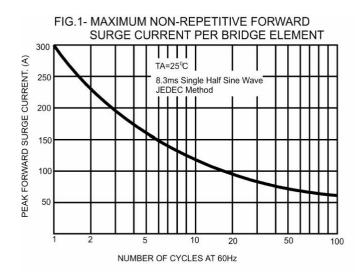


FIG.3- TYPICAL INSTANTANEOUS FORWARD CHARACTERISTICS PER BRIDGE ELEMENT

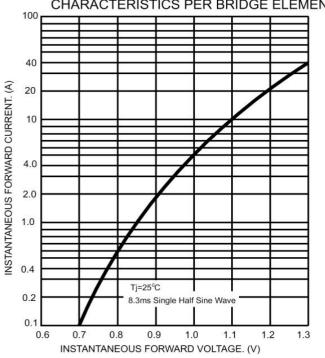


FIG 5 Typical Junction Capacitance

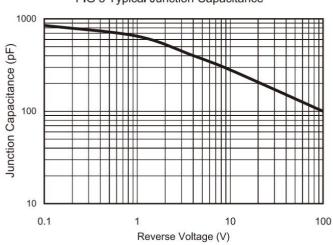


FIG.2- MAXIMUM FORWARD CURRENT DERATING CURVE

10

8

6

4

2

0

0

20

40

60

80

100

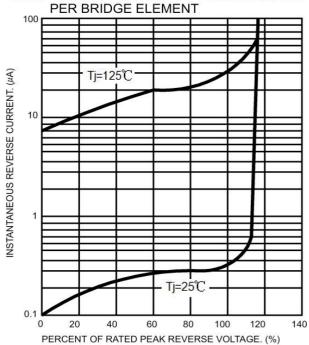
120

140

160

CASE TEMPERATURE. (°C)

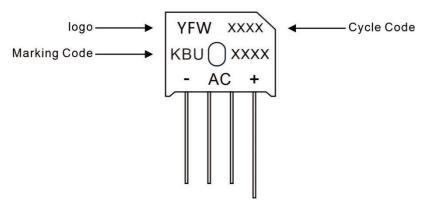
FIG.4- TYPICAL REVERSE CHARACTERISTICS



Rev: BDJ



Marking Diagram

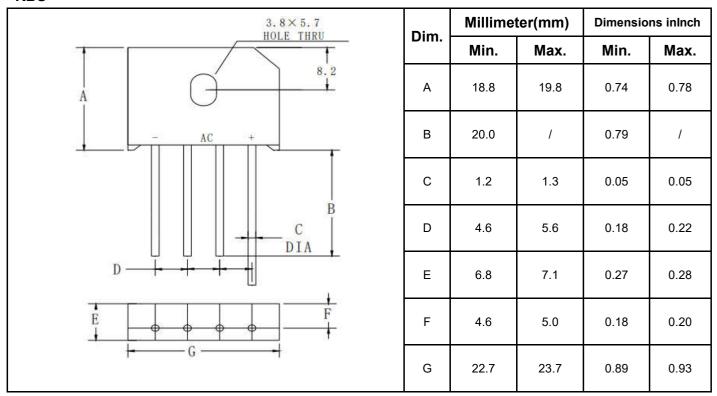


Ordering information

Package	Packing Description	Packing Quantity
KBU	bulk	400PCS/Box 2400PCS/Carton

Package Dimensions

KBU



Rev: BDJ



Disclaimer

The information presented in this document is for reference only. GuangDong Youfeng Microelectronics Co.,Ltd. reserves the right to make changes without notice for the specification of the products displayed herein to improve reliability, function or design or otherwise. The product listed herein is designed to be used with ordinary electronic equipment or devices, and not designed to be used with equipment or devices which require high level of reliability and the malfunction of with would directly endanger human life (such as medical instruments, transportation equipment, aerospace machinery, nuclear-reactor controllers, fuel controllers and other safety devices),YFW or anyone on its behalf, assumes no responsibility or liability for any damages resulting from such improper use of sale. This publication supersedes & replaces all information previously supplied. For additional information, please visit our website https://www.yfwdiode.com, or consult YFW sales office for further assistance.

Rev: BDJ